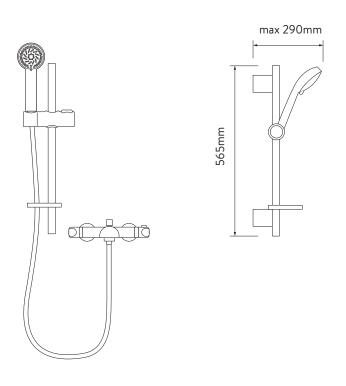
AQUALISA MIDASTM 100

BATH MIXER SHOWER

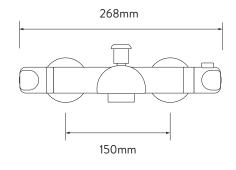
WITH ADJUSTABLE HEAD - HP/COMBI

DIMENSIONAL DRAWINGS

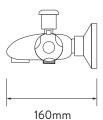




MD100BSM



150mm Wall Mounted 180mm Bath Mounted



AQUALISA MIDASTM 100 BATH MIXER SHOWER

WITH ADJUSTABLE HEAD - HP/COMBI

TECHNICAL SPECIFICATION

MINIMUM PRESSURE REQUIREMENTS	1 bar
MAXIMUM PRESSURE REQUIREMENTS	10 bar
INLET FITTING CONNECTIONS	3/4" BSP
INLET SUPPLY POSITIONS	Hot/left, cold/right (as viewed from front)
OUTLET CONNECTIONS	1/2" BSP
VALVE INLET CENTRES	150mm for wall mounted / 180mm for bath mounted
SUPPLY TEMPERATURE	5 - 20°C Cold Supply
	55 - 65°C Hot Supply
MATERIALS	Valve body - Brass
	Valve on/off / flow control knob, valve temperature control knob - ABS
	Boosted gravity
	Combi and balanced High Pressure systems
FEATURES	4 spray patterns
COLOUR	Chrome
APPROVALS	WRAS
GUARANTEE PERIOD	Valve - 5 years
	Shower head and kit - 2 years